

– JRC's new and innovative JMA-5300Mk2 radar series: navigation suddenly has a new standard

19" high visibility LCD screen

Constaview™ digital signal processing

TEF™ multi-level target enhancement


High speed version available

Brushless antenna motors for extended lifetime

JMA-5300Mk2 series – performance features

Unique features

• JRC's new JMA-5300Mk2 integrates the latest leading technologies with a set of new features, that allows running radar images faster and more efficiently than ever before.



Constaview™

The second generation and patented Constaview™ is realised through the use of three high-speed processors (in-house Tornado™ technology). All info gathered by the radar is fully processed within a few milliseconds before displayed, generating a smooth image rotation when sailing in Head-Up mode. When changing to North-Up, the new radar image is displayed without any delay caused by the scanner rotation.

Real time Head-Up mode

Constaview™



True Trails

Constaview™ refreshes the image every 16mS.

Despite heading changes trails are always true.

Conventional




Relative Trails


Traditional technology relies on several sweeps of the scanner
to redraw the image. Trails are presented as relative.

Select a trail length


Other ship's movement and speed can be monitored from length and direction of their trails, primary serving for collision avoidance. The JMA-5300Mk2 integrates four different trail length modes, that will show a ship's course instantly, a unique operational feature that allows for more flexibility. Example real-time processing:




• 1 min.



• 3 min




• 6 min.



• 15 min.

Target Enhancement Function™

Developed exclusively by JRC, TEF™, allows target enhancement relative to the target size. The smaller echoes are far more enlarged than bigger echoes, giving a better on-screen separation and identification.



JMA-5300Mk2 series

- developed for maximum ease of use

New keyboard design

With its new case design, the keyboard of the JMA-5300Mk2 series allows you to carry out all radar operations simply by using the keyboard or on-screen by use of the trackball.



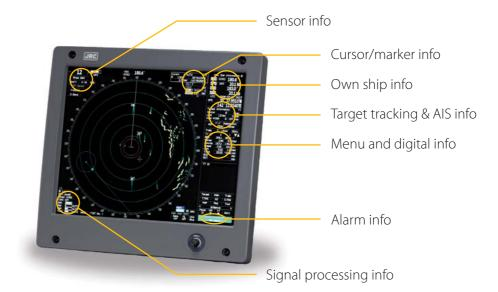
The responsive feel keys allow logical and precise operation and integrates function keys for one-touch access to EBL, VRM, GAIN, SEA and RAIN. This makes it easy to navigate through all common used tasks.

Clear on-screen info

The JMA-5300Mk2 series make your radar images more brilliant than ever with a sharp 19" high resolution LCD screen.

Menu selections, via the keyboard or trackball are clearly shown on the display - allowing "at a glance" interpretation of the radar image.

You can also select day and night background modes and adjust the brilliance at your own convenience.



JRC StarNetwork™

JRC has been providing sales and support of products since 1915. Today, JRC offers comprehensive assistance through its organisation, in partnership with a worldwide StarNetwork™ of over 270 fully trained and qualified partners and agents, assisting you 24 hours a day, 7 days a week and 365 days a year.



JMA-5300Mk2 series – system flexibility

Flexible black box configuration

The processor unit is the heart of the JMA-5300Mk2, and shares the same simple configuration as its predecessor, contributing to an enhanced system configuration. Optional TT (Target Tracking) function module with up to 100 targets, and or AIS interface, plotter control unit can be built in.



Saturation of noises on receiver



 Wide dynamic range

Wide dynamic range receiver

The new JMA-5300Mk2 series integrates a wide dynamic range receiver that, compared to conventional models, significantly improves the differentiation of noise and targets under sea clutter. The radar system overcomes different sources of unwanted signals, maintaining a constant level of overall visible clutter.

More powerful than ever

The JMA-5300Mk2 incorporates three Tornado[™] processors, which are exclusively developed and designed by JRC, bringing a new level of performance and reliability to radar operation. The new Tornado[™] processors, which equal the power of twelve conventional processors, and advanced system architecture make the JMA-5300Mk2 series probably the most sophisticated radar available today.

CCRP

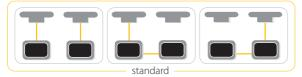
As set by IMO regulations, a Consistent Common Reference Point (CCRP) is a location on own ship, to which all horizontal measurements, such as target range, bearing, relative course/speed, closest point of approach, or time to closest point of approach are referenced.

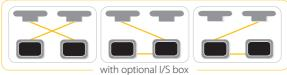
Where multiple antennas are installed, different position offsets for each antenna in the radar system should be applied with respect to the CCRP. If you switch between scanners (up to 8 possible - option), the information displayed is generated allows for consistency and uniform output. This new feature is easily accessible from the menu.



Interswitching

Optional interswitching up to 8 displays possible.





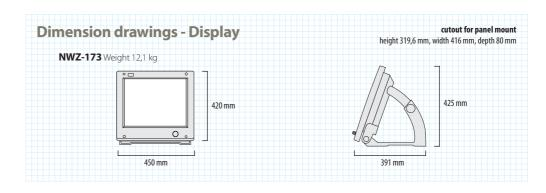
What's standard in the box?

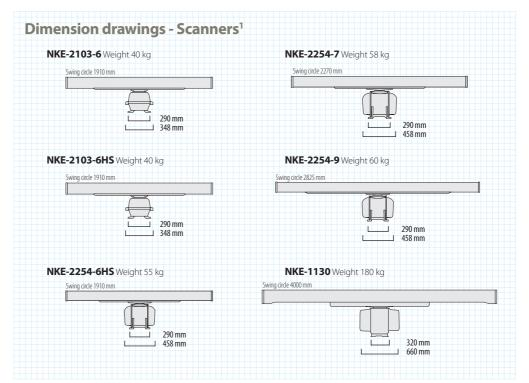
1 0: 1 1	with the s	6. 1	
1. Display ¹	Which cables?	Std.	Max.
2. Scanner	Display to processor ¹	5 m	5 m
3. Keyboard	Keyboard to processor	5 m	25 m
,	Scanner to display (10/25kW)	30 m	65 m
4. Processor	Scanner to junction box (30kW)	40 m	50 m ²
5. Cables	Junction box to diplay (30kW)	20 m	30 m ²
6. Spare parts	Power cable for processor	5 m	5 m
7. Manual (English)	Power cable for display	5 m	5 m

¹not included in black box configuration

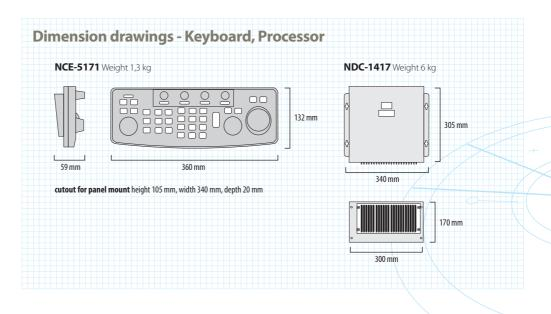
²total distance between scanner and display must not exceed 65m

JMA-5300Mk2 series – dimensions and weights





¹all scanners have a brushless motor and comply with 40dB/dec Spurious particulars



JMA-5300Mk2 series – specifications

Model		JMA-5312-6	JMA-5312-6HS	JMA-5322-7	JMA-5322-9	JMA-5322-6HS	JMA-5332-12		
IMO compliant		✓	✓	✓	✓	✓	✓		
Display				coloui	r raster scan PPI				
Range scale	2	0.125/0.25/0.5/0.75/1.5/3/6/12/24/48/96 NM							
Scanners	_			_	_	_			
	Model	NKE-2103-6	NKE-2103-6HS	NKE-2254-7	NKE-2254-9	NKE-2254-6HS	NKE-1130		
	Antenna length	6ft.	6ft.	7ft.	9ft.	6ft	12ft.		
	Transmitting power	10)kW		25kW				
	Transmitting frequency			9410mHz ± 30mHz			3050mHz ± 20mHz		
	Beam width 3db	Hor. 1.2°, Ver. 20°	Hor. 1.2°, Ver. 20°	Hor. 1.0°, Ver. 20°	Hor. 0.8°, Ver. 20°	Hor. 1.2°, Ver. 20°	Hor. 1.9°, Ver. 25°		
	Rotation speed	27rpm	48rpm	24	rpm	48rpm	24rpm(60/50Hz)		
	Pulse width (receive freq.)	0.08μs/2250Hz, 0.2μs/2250Hz, 0.07μs/2250Hz, 0.2μs/2250		50Hz, 0.2μs/2250Hz,	,				
		0.25μs/	/1700Hz,	0.3μs/1900Hz, 0.4μs/1400Hz,					
		0.5μs/1200Hz,		0.8μs/750Hz,					
		0.8µs/	/750Hz,		1	.0μs/650Hz,			
		1.0µs/650Hz 1.2µs/510Hz							
	Duplexer			circula	r + diode limiter				
	Tuning			autor	matic / manual				
	Ambient condition		ten	nperature: -25°C +55	°C, relative humidity	y: 93% @40°C			
Processor									
	Model	NDC-1417							
	Bearing indication	north-up / course-up / head-up							
	Presentation mode	RM display with true trail, RM display with relative trail, TM display							
	EBL	2 (EBL1/EBL2) (center/independent) 000.0° - 359.9°, digital display							
	VRM	2 (VRM1/VRM2), 0.000 - 100.2nm, digital display							
	Trail indication	4 stages: short, middle, long, super long (e.g. short: off/0.25/0.5/1/3/6/10/15-min and continuous)							
Display (opt	tional on JMA-5300Mk2 series	BB)							
	Model	NWZ-173							
	LCD	1280x1024dot (SXGA)							
	Effective diameter	≥ 250mm							
	Connection cable	5m (processor-monitor)							
Keyboard									
	Model	NCE-5171							
	Connection cable	5m (processor-keyboard)							
Installation cable		CFQ-6912-30 standard L= 30m (optional up to 65m)					CFQ-6912-20 (L=20m)		
			2695110056 (L=40m)						
Power supply (voltage)			DC 21 C 21 21/						
		DC 21.6 - 31.2V					1) AC 110/230V		
Power cons	umption (at max wind load)	62	20W		700W		240W + 1600VA		
Ambient co	ondition		temperature: -15°0	C +55°C, relative hun	nidity: 93% @40°C (p	orocessor, display, key	rboard)		
Optional ite	ems								
2) Gyro inte	erface unit	NCT-59A built-in NDC-1417							
2) ATA unit (30 targets)		NCA-877A built-in NDC-1417							
2) ARPA unit (100 targets)		NCA-877WA built-in NDC-1417							
2) Performance monitor		NJU-84 (standard)							
Interswitch box		NQE-3141-4A (up to 4 radars), NQE-3141-8A (up to 8 radars)							
2) AIS interface unit		NQA-2103 built-in NDC-1417							
Plotting function board		NDB-34A built-in NDC-1417							
AC rectifi		NBA-5111 - AC 100/110/120/220/230/240V							
		All 10 MA TROOPS AND A STATE OF THE STATE OF							

1) AC 100-115/220-240V (50/60Hz 1Ø). AC power is required for JMA-5332-12 antenna motor scanner.

All specifications are subject to change without notification.

2) Performance monitor, ARPA or ATA, AIS and gyro unit must be fitted on ships compliant to IMO.

For further information please contact:



Japan Radio Co., Ltd.

JRC

Cessnalaan 40-42

1119 NL, Schiphol-Rijk, The Netherlands

T +31 20 6 580 750

+31 20 6 580 755

E sales@jrceurope.com

W www.jrceurope.com